

STANDARD CONTROL BOX



NEW "ENHANCED FEATURE SET" CONTROL BOX SEE SELECTABLE OPTIONS PAGE 2



This product meets Low Lead requirements of wetted surface area containing less than 0.25% lead by weight

Product is non-cancellable and non-returnable from date of order with factory. Signed submittal required with purchase order.



WARNING: This product can expose you to chemicals including lead, which is known to the State of California to cause cancer. For more information, go to <u>www.P65Warnings.Ca.gov</u>

Submittal Data Sheet S-PNV-150-LF-M April 2024

MEGATRON[®] MODEL M-PNV-150-LF DIGITAL TEMPERATURE CONTROL STATION

- Digital Mixing Valve with 1-1/4" inlet angled check stops, 1-1/2" Outlet and integral RTD Sensor
- 1-1/4" NPT inlets, 1-1/2" NPT outlet (32mm X 38mm), 1" return
- 0.25 GPM** (0.95 L/min) minimum flow capacity
- Maximum operating pressure: 125 PSIG (869 KPA)
- Controls water temperature to $\pm 2^{\circ}$ F in accordance with ASSE 1017
- Controls water temperature to $\pm 2^{\circ}$ F during times of low / no system demand
- Automatic Hot/Cold Water shutoff upon cold/ hot water inlet supply failure
- Self-Balancing No need to manually adjust or balance recirculation
- Self-Cleaning Daily shuttle sweep keeps shuttle free of debris
- Alerts user when unit requires maintenance
- Displays outlet temperature
- Simple user programmable set point, range between 65°F and 180°F
- UL Listed Control Box
 - UL Listed 120V plug in power supply with 6' cord
 - Option for Backup Uninterruptable Power Supply in the event of primary power loss w/ approx. two hours run time
- Factory assembled and tested
- ****NOTE:** The valve will maintain temperature with 0.25 GPM flow from the domestic hot water loop when properly installed near the hot water source with a continuously operating recirculation pump. Factory supplied circulator standard with TACO 0034E PLUS.

Valve is ASSE 1017 Certified

Valve is CSA Certified



Valve electronics are UL Certified

See Page 2 for Specification Detail, Page 4 for Piping Method Detail & Flow Capacity Chart, Pages 5 and 6 for Options

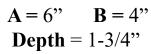
See Page 7 for Digitally Enhanced Megatron Proton

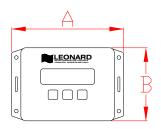


PNV-CONTROLLER OPTIONS

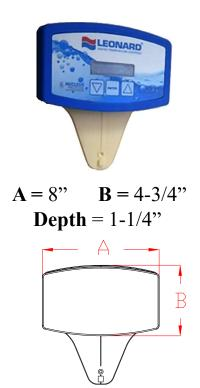
Standard Controller 1.0 Version







Enhanced Controller 2.0, 2.5, 3.0 Versions



Leonard Valve Company reserves the right of product, or design modifications without notice or obligation.

© 2023 Leonard Valve Company Printed in USA

STANDARD CONTROLLER:

_____**1.0** – See PAGE 1 for info

ENHANCED CONTROLLER OPTIONS:

2.0 – Enhanced Proton Controller with Programable Disinfection Mode

Options:

- **3T** Three Additional Temperature Sensors for Monitoring of Inlet Hot, Inlet Cold, and Return Temperatures
 - **REL** 5 Relay Contacts that Switch during Alarm State
 - Helpful for Remote Alerts Within Building to Assist Maintenance and Service Personnel
 - 5 Unique States:
 - Loss of Power
 - Broken Temperature Probe
 - "Out of Range" Temperature (±10°F)
 - Motor Connectivity and Operation
 - Maintenance (Service Required) @ <90%Full travel
- 2.5 Enhanced Proton Controller including all of 2.0 as well as BACnet MS/TP Connection which provides ability to serve up all data to BMS system

Options:

- 3T Three Additional Temperature Sensors for Monitoring of Inlet Hot, Inlet Cold, and Return Temperatures
- ____ REL 5 Relay Contacts that Switch during Alarm State (as shown above)

3.0 – Enhanced Proton Controller including all of 2.5 as

- well as all items below as standard,
 - WiFi Wifi enabled
 - 3T 3 Additional Temperature Sensors for Monitoring of Inlet Hot, Inlet Cold and Return Temperatures
 - REL 5 Relay Contacts that Switch during Alarm State



LEONARD MEGATRON[®] MODEL M-PNV-150-LF

Complete Digital Water Temperature Control Station to include:

- 1-1/4" inlet connections (copper tube)
- 1-1/2" outlet connection (copper tube)
- 1" return connections (copper tube)
- Leonard Proton Digitally Controlled Mixing Valve with simple two line LED display
- Leonard Factory check valves and full port ball valves on inlet piping
- Outlet Test Connection with ball valve and ³/₄" connection
- Full port ball valve mounted downstream of test connection on mixed water outlet of the system
- Subassembly with 1" return piping, Taco 0034E PLUS circulator, full port ball valves and check valves
- System mounted on struts, galvanized. Struts shall be assembled with three hole flat angle plate on corners, four hole tee plates or two hole flat plate connectors on all other support pieces using 3/8" grip lock nuts and 3/8" x 1" hex head cap screws, washers and lock washers
- All electrical connections to be completed by Electrical Contractor
- Taco 0034E PLUS standard pump included and installed High-performance, variable speed, wet-rotor circulator with high-efficiency ECM permanent magnet technology, Simple 3-button control
 - An intuitive digital user interface lets you choose between a variety of operating modes; activeADAPT[™], five Constant Pressure curves, five Proportional Pressure curves, Min/Max fixed speed or speed control through 0-10V DC or PWM external input

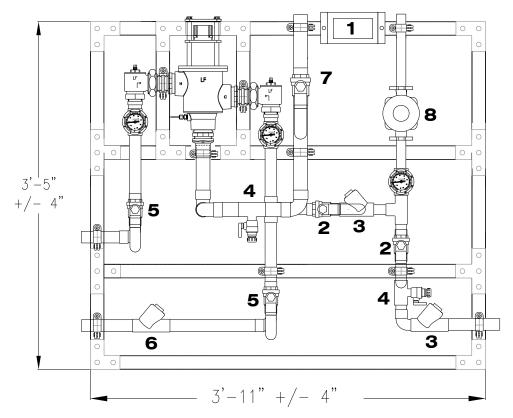
Digital LED screen displays; Watts, GPM, Head, RPM and diagnostic error codes Maximums of 34 feet of head and 50 GPM





LEONARD MEGATRON[®] MODEL M-PNV-150-LF DIGITAL TEMPERATURE CONTROL STATION

Image not to scale, Dimensions will vary with any options



- 1. PROTON VALVE AND CONTROLS
- 2. 1" FULL PORT BALL VALVE
- 3. 1" CHECK VALVE
- 4. ³/₄" TEST CONNECTION
- 5. 1-1/4" FULL PORT BALL VALVE

6. 1-1/4" CHECK VALVE7. 1-1/2" FULL PORT BALL VALVE8. CIRCULATOR AND PUMP SHUT-OFFS

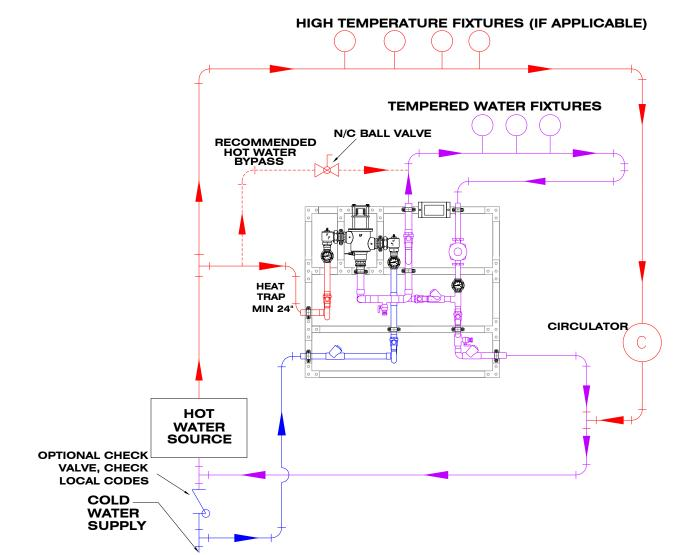
PROTON VALVE CONTROL BOX





MEGATRON[®] MODEL M-PNV-150-LF 1" RETURN PIPING METHOD W

Image not to scale

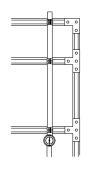


MINIMUM	PRESSURE DROP										
FLOW (GPM)	5	10	15	20	25	30	35	40	45	50	PSI
(I/min)	.3	.7	.97	1.4	1.7	2.1	2.4	2.8	3.1	3.4	BAR
0.25**	50	72	86	100	115	122	136	140	158	165	GPM
(0.95)**	189	273	326	379	435	462	515	530	598	625	l/min

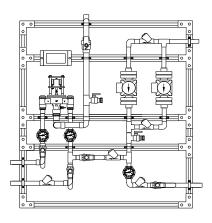
NOTE: Flowrates will vary depending on existing field conditions. Leonard Valve Company always recommends using CASPAK® sizing software for proper valve sizing and model number applications.



OPTIONS



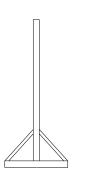
LC Megatron® furnished without a circulator.



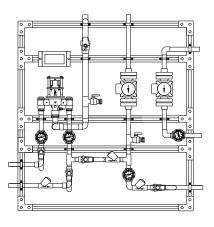
2 PUMPS R Redundant recirculation pump

OPTIONS *

- LC Less circulator **FM** Floor mount FS Free standing 2 PUMP R Redundant recirculator pump **2 PUMP H** High temperature loop recirculator pump **HBP** High temperature by-pass flush 265-1 Timer, Analog, 24 hour **265-3** Timer, Digital, 7 day
- **HOA** HOA switch



FM Megatron® with 3 legs, 3 ¹/₂" feet and 45 degree braces front and back for mounting to floor in center of room.

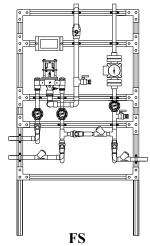


2 PUMPS H High temperature loop recirculation pump

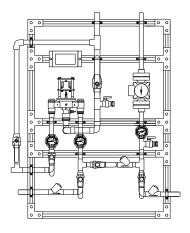
OPTIONS (shown on next page) *

- AL Audio Visual Alarm **RDU** Remote Display Unit
- SCO Solenoid Control Option
- BPS Back up Power Supply
- **DA** Digital Aquastat
- DG Digital Gauges

User chosen pump (specify on next page)



Megatron® with separate legs to floor to support the unit without hangers.



HBP High temperature by-pass flush with locking ball valve

PIPING OPTIONS *

RP 1-1/4 1-1/4" Return line size **RP 1-1/2** 1-1/2" Return line size

* Any option chosen will alter pricing











OPTION AL: Leonard Single Probe Digital Temperature Alarm

- Single Point Temperature Probe Range: -148°F to 212°F Resolution: 1°F
- User adjustable high & low set points and initial alarm delay period
- Audible & visual alarms
- Remote alarm contacts (SPDT) with adjustable relay delay period
- AL option replaces analog outlet dial thermometer with a single digital display

OPTION RDU: Leonard Remote Display Unit

- Activation by Primary Alarm's (pictured above) remote alarm contacts
- Alarm Delay Module with yellow, red, green LED indicators
- Recommended maximum distance from controller to RDU is 500'

SCO: Solenoid Control Option

- For use with Alarm relay switch
- Galvanized box with dimensions 6" Wide x 6" High x 4" Deep
- Solid state relay and terminal strip mounted and wired
- UL listed 100-240VAC power supply with 10' cord
- For either normally open or normally closed operation
- For use with 24-240 VAC solenoids only

BPS: Backup Power Supply

Uninterruptable Power Supply with up to 2 hours run time in case of primary power loss



OPTION DA: Digital Aquastat

Electronic digital aquastat with Nema 1 case and SPDT Relay Output

OPTION DG: Digital Gauges

Replaces all analog gauges with digital gauges, inlet hot, inlet cold, outlet and return temperature

OPTION USER CHOSEN PUMP

Standard pump is TACO 0034E PLUS, if another manufacturer is preferred please specify, but note that ANY change from standard pump will result in a **PRICE INCREASE**

Engineer's Approval	Job #			
	Arch/Eng			
	Contractor			
1	ts which are believed to be equivalent in type and function to responsible for errors or omissions due to differences in			

interpretations of information provided.



1360 Elmwood Avenue, Cranston, RI 02910 USA Phone: 401.461.1200 Fax: 401.941.5310 Email: info@leonardvalve.com Web Site: http://www.leonardvalve.com

© 2024 Leonard Valve Company Printed in USA

