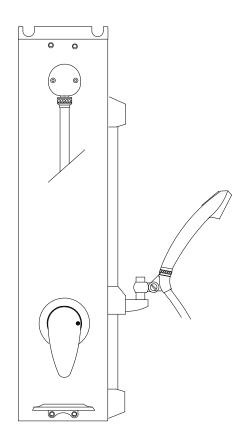
Submittal Data Sheet S-1730P August, 2018

# WALL MOUNTED SHOWER SYSTEMS



## SS-PAM-501P(G)

#### VALVE IS ASSE LISTED

VALVE IS CSA LISTED

Engineer's Approval	Job #
	Arch/Eng
	Contractor



## Pressure actuated SS-PAM-501P(G) (Shown)

### \_\_SS-PAM-501P(G) Pressure Actuated Surfashower®

- PAM®II Pressure Actuated Shower Mixer
- Stainless steel pressure balancing piston
- Built-in shutoff for single handle operation
- Maximum operating pressure: 125 PSI (860 KPA)
- Color-coded dial
- 501P(G) hand shower, 2.5 GPM (9.5 l/min.) max. flow rate, 69" (1753mm) hose, 24" (610mm) glide bar, double check valve assembly, supply elbow.
- Integral checkstops
- Factory pre-assembled with 18 gauge stainless steel cover, #4 finish, with sloping top cap and regular bottom caps.
- 1/2" flexible stainless steel hose on inlets.

### OPTIONS:

- \_\_\_LHB-Left side bar
- \_\_QD- Quick disconnect fitting
- \_\_\_500P-Hand shower 500P 2.5 GPM 69" hose with wall hook
- \_\_501P(G)-30 hand shower, 2.5 GPM (9.5 l/min.) max. flow rate, 69" (1753mm) hose, 30" glide bar, double check valve
- SUFFIX 515P(G) Hand spray, 69" braided stainless steel flex hose 24" glide rail, double check valve backflow preventer, supply elbow and flange operates at 1.50 GPM / 5.7 LPM, below ASME,ANSI A112.18.1 standard at 2.5 GPM/ 19.46 LPM
- SUFFIX 515P(G)-30 Same as above, with 30" bar
- \_\_\_\_\_SUFFIX INVB- Inline vacuum breaker
  - \_\_\_\_\_VX- Integral stainless steel extension to ceiling, specify length. See reverse side to calculate VX length.

Leonard Valve Company reserves the right of product or design modifications without notice or obligation.

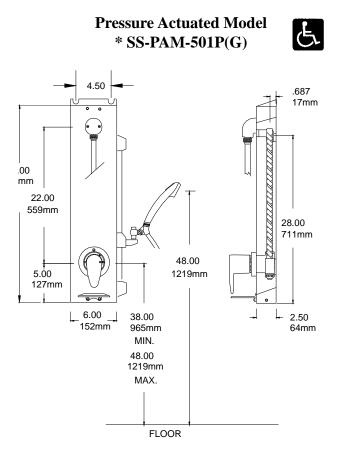


**WARNING:** This product can expose you to chemicals including lead, which is known to the State of California to cause cancer. For more information, go to <u>www.P65Warnings.Ca.gov</u>

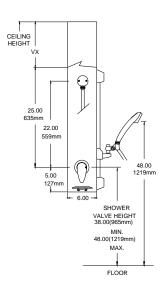


1360 Elmwood Avenue, Cranston, RI 02910 USA Phone: 401.461.1200 Fax: 401.941.5310 Email: info@leonardvalve.com Web Site: http://www.leonardvalve.com

## WALL MOUNTED SHOWER SYSTEMS- Surfashower®



SUFFIX VX VX LENGTH= Ceiling height minus shower Valve height (38" (965mm) AFF min). minus 25" (624mm)





1360 Elmwood Avenue, Cranston, RI 02910 USA Phone: 401.461.1200 Fax: 401.941.5310 Email: info@leonardvalve.com Web Site: http://www.leonardvalve.com

© 2018 Leonard Valve Company Printed in USA