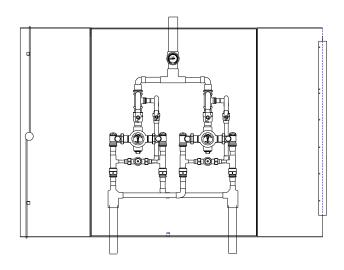


## HIGH LOW THERMOSTATIC MIXING VALVES

# ECO-MIX TM



### XL-186-690-2P-LF-STSTL-EXP PARALLEL CABINET INSTALLATION

- 2" inlets, 2" outlet (51mm x 51 mm)
- Dial Thermometer on outlet
- Integral combination checkstops with strainers and wall support
- 125 PSI (8.6 BAR) maximum operating pressure
- Copper encapsulated thermostatic element assemblies with Stainless steel shuttle
- Temperature adjustment range, 90-140°F (32-60°C)\*\*
- Outlet dial thermometer
- Internal parts of bronze, brass, and stainless steel
- Rough bronze finish
- Factory assembled and tested in a exposed double door stainless steel cabinet with t-handle lock



**WARNING:** This product can expose you to chemicals including lead, which is known to the State of California to cause cancer. For more information, go to <u>www.P65Warnings.Ca.gov</u>

## VALVE ASSEMBLIES ARE ASSE 1017 Certified VALVE ASSEMBLIES ARE ASSE 1069 Certified

#### OPTIONS

#### \_\_\_\_ SUFFIX <u>REC STSTL</u> Recessed stainless steel

#### cabinet

NOTE: Leonard Valve Company reserves the right of product or design modification without notice or obligation

This product is certified to meet Low Lead requirements of wetted surface area containing less than 0.25% lead by weight

Product is non-cancellable and non-returnable from date from
order with factory. Signed submittal required with purchase
order.

Engineer's Approval	Job #					
	Arch/Eng					
	Contractor					
are believed to be equivalent specified. Leonard Valve Con	esents Leonard Products which in type and function to items mpany is not responsible for ifferences in interpretations of					

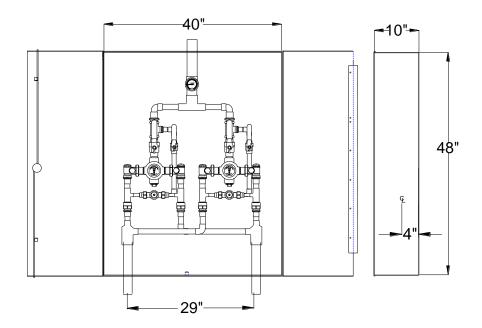
#### MODEL XL-186-690-2P-LF Flow Capacity

DOUBLE FLOWRATE WHEN BOTH VALVES ARE OPERATING SINGLE VALVE ASSEMBLY FLOWRATES SHOWN (MINIMUM FLOW RATE HAS BEEN DOUBLED TO 2 GPM)

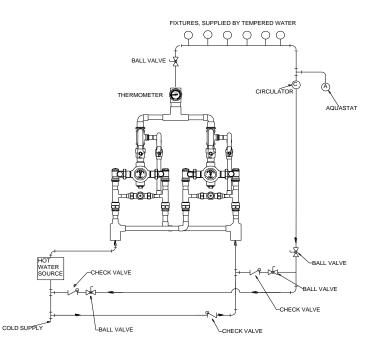
PRESSURE DROP													
MIN FLOW	5	10	15	20	25	30	35	40	45	50	55	60	PSI
	0.3	0.7	1	1.4	1.7	2.1	2.4	2.8	3.1	3.4	3.8	4.1	BAR
2	5	10	20	35	39	41	48	55	59	62	64	65	GPM
7.6	19	38	76	132	148	155	182	208	223	235	242	246	l/min

**\*\*NOTE:** For temperatures outside of this valve's stated range, please see our line of bi-metal valves.

**\*NOTE:** A locking temperature regulator set for 120°F (49°C), is simply a mechanical setting to prevent unauthorized temperature set point changes. If incoming water is hotter than 150°F (65.5°C), the temperature of the factory test, the valve may deliver in excess of 120°F. MUST BE RESET BY THE INSTALLER



#### **REQUIRED PIPING METHOD W**



**CAUTION!** All thermostatic water mixing valves have limitations. They will NOT provide the desired accuracy outside of their flow capacity range. Consult the Flow Capacity Chart and DO NOT OVERSIZE. Minimum flow must be no less than as indicated.



1360 Elmwood Avenue, Cranston, RI 02910 USA Phone: 401.461.1200 Fax: 401.941.5310 Email: info@leonardvalve.com Web Site: http://www.leonardvalve.com

PRINTED IN THE U.S.A.